

# Chapter 5

# **DTC and resource efficiency**

- Resource efficiency in the production function
- Foundations of an aggregate DTC model
- The aggregate model
- Problems regarding the DTC model





• Resource efficiency in the production function

• Foundations of an aggregate DTC model

• The aggregate model

• Problems regarding the DTC model

 $y = F(A_L L, A_R R).$   $y = (A_L L)^{\alpha} (A_R R)^{1-\alpha} = A L^{\alpha} R^{1-\alpha}.$   $y = \min\{A_L L, A_R R\}.$  $y = [\gamma (A_L L)^{\epsilon} + (1-\gamma) (A_R R)^{\epsilon}]^{1/\epsilon}.$ 





• Resource efficiency in the production function

• Foundations of an aggregate DTC model

• The aggregate model

• Problems regarding the DTC model

 $y = (A_L L)^{\alpha} (A_R R)^{1-\alpha} = A L^{\alpha} R^{1-\alpha}.$ 

Why not Cobb–Douglas?





• Resource efficiency in the production function

- Foundations of an aggregate DTC model
- The aggregate model

• Problems regarding the DTC model

 $y = \min\{A_L L, A_R R\}.$ 

Advantage of Leontief. Think of making hammers from steel.





Resource efficiency in the production function
Foundations of an

aggregate DTC model

• The aggregate model

• Problems regarding the DTC model

 $y = [\gamma (A_L L)^{\epsilon} + (1 - \gamma) (A_R R)^{\epsilon}]^{1/\epsilon}.$ 

What values are possible for  $\epsilon$ ?

Discuss special cases.

Advantages of CES?





Resource efficiency in the production function
Foundations of an aggregate DTC model

• The aggregate model

• Problems regarding the DTC model

Assume an economy with 10 people on an island, and 10 trees/week wash up on the beach. Furthermore, the islanders have a technology called 'knives' which allows them to cut the trees into planks, which can rapidly be made into houses (final product). They manage to make 0.01 houses per week.

What do they need more of to boost their rate of housebuilding? Suggest values for the elasticity of substitution between the inputs, and knowledge levels. Explain briefly.





Resource efficiency in the production function
Foundations of an aggregate DTC model

• The aggregate model

• Problems regarding the DTC model

Now assume that the islanders invent a technology called 'sawmills' (and are somehow able to obtain the necessary capital goods). What do they need more of now in order to boost their rate of housebuilding? Suggest new values for the knowledge levels. Explain briefly.





Resource efficiency in the production function
Foundations of an aggregate DTC model
The aggregate model

• Problems regarding the DTC model





Resource efficiency in the production function
Foundations of an aggregate DTC model

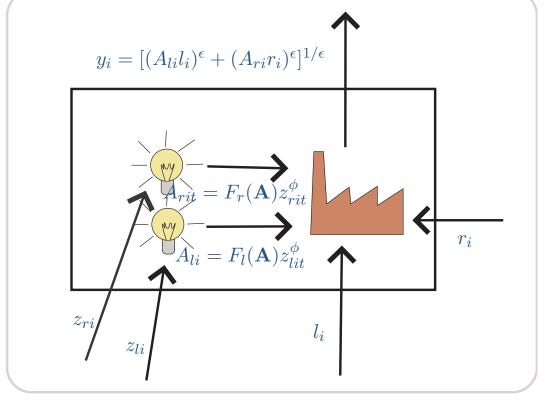
The aggregate model
Problems regarding the DTC model Focus an a single firm's production function.





 Resource efficiency in the production function
 Foundations of an aggregate DTC model
 The aggregate model
 Problems regarding

the DTC model

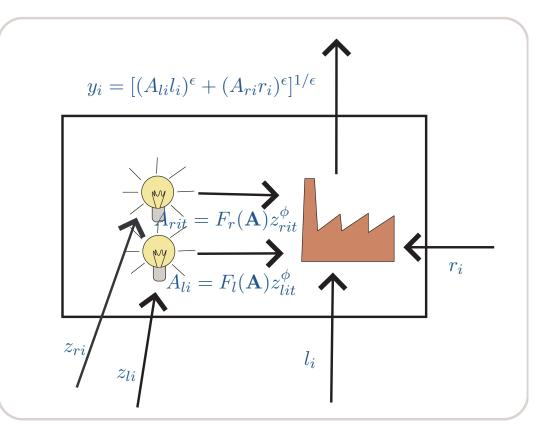






Resource efficiency in the production function
Foundations of an aggregate DTC model
The aggregate model
Problems regarding

the DTC model



Assume

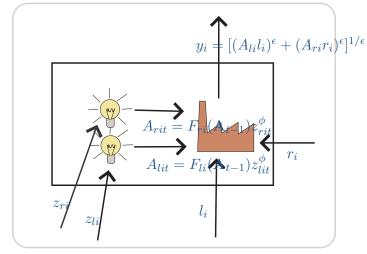
$$\frac{\partial p_i}{\partial y_i} \frac{y_i}{p_i} = -(1 - \eta).$$





Resource efficiency in the production function
Foundations of an aggregate DTC model
The aggregate model
Problems regarding

the DTC model



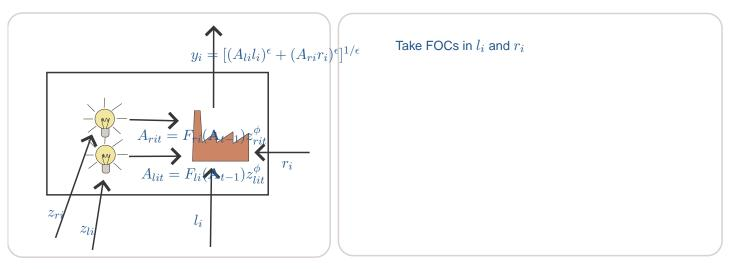
$$\mathcal{L} = p_i(y_i)[(A_{li}l_i)^{\epsilon} + (A_{ri}r_i)^{\epsilon}]^{1/\epsilon} - w_z(z_{li} + z_{ri}) - (w_ll_i + w_rr_i) - \lambda_{li}(A_{li} - F_l \cdot z_{li}^{\phi}) - \lambda_{ri}(A_{ri} - F_r \cdot z_{ri}^{\phi}).$$





Resource efficiency in the production function
Foundations of an aggregate DTC model
The aggregate model
Problems regarding

the DTC model



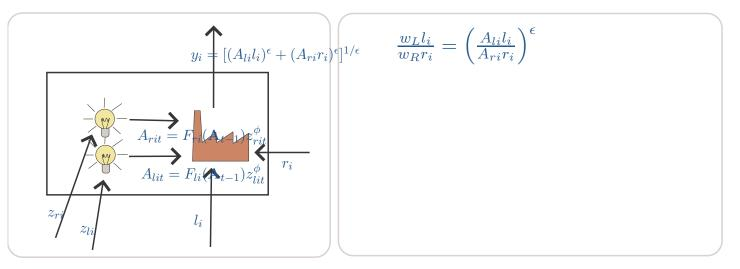
$$\mathcal{L} = p_i(y_i) [(A_{li}l_i)^{\epsilon} + (A_{ri}r_i)^{\epsilon}]^{1/\epsilon} - w_z(z_{li} + z_{ri}) - (w_l l_i + w_r r_i) - \lambda_{li}(A_{li} - F_l \cdot z_{li}^{\phi}) - \lambda_{ri}(A_{ri} - F_r \cdot z_{ri}^{\phi}).$$





Resource efficiency in the production function
Foundations of an aggregate DTC model
The aggregate model
Problems regarding

the DTC model



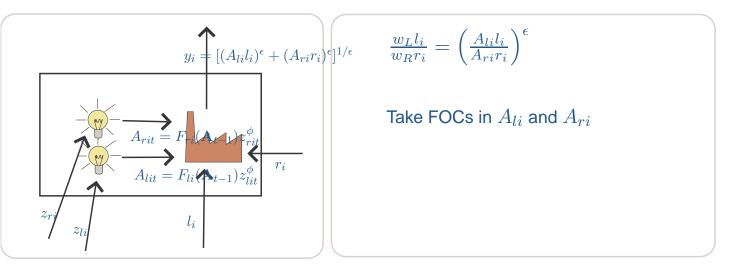
$$\mathcal{L} = p_i(y_i) [(A_{li}l_i)^{\epsilon} + (A_{ri}r_i)^{\epsilon}]^{1/\epsilon} - w_z(z_{li} + z_{ri}) - (w_l l_i + w_r r_i) - \lambda_{li}(A_{li} - F_l \cdot z_{li}^{\phi}) - \lambda_{ri}(A_{ri} - F_r \cdot z_{ri}^{\phi}).$$





Resource efficiency in the production function
Foundations of an aggregate DTC model
The aggregate model
Problems regarding

the DTC model



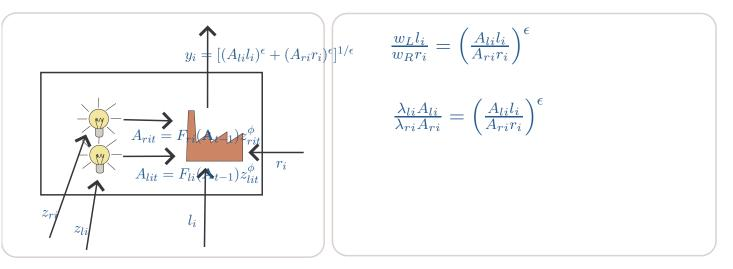
$$\mathcal{L} = p_i(y_i) [(A_{li}l_i)^{\epsilon} + (A_{ri}r_i)^{\epsilon}]^{1/\epsilon} - w_z(z_{li} + z_{ri}) - (w_l l_i + w_r r_i) - \lambda_{li}(A_{li} - F_l \cdot z_{li}^{\phi}) - \lambda_{ri}(A_{ri} - F_r \cdot z_{ri}^{\phi}).$$





Resource efficiency in the production function
Foundations of an aggregate DTC model
The aggregate model
Problems regarding

the DTC model



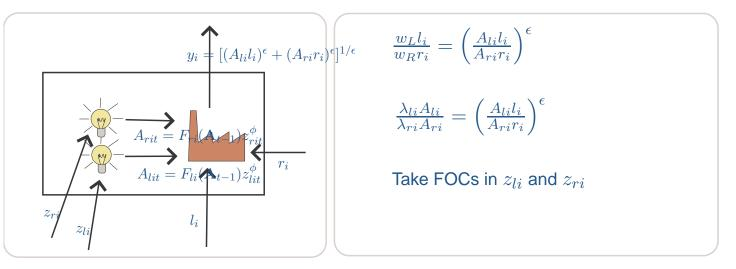
$$\mathcal{L} = p_i(y_i) [(A_{li}l_i)^{\epsilon} + (A_{ri}r_i)^{\epsilon}]^{1/\epsilon} - w_z(z_{li} + z_{ri}) - (w_l l_i + w_r r_i) - \lambda_{li}(A_{li} - F_l \cdot z_{li}^{\phi}) - \lambda_{ri}(A_{ri} - F_r \cdot z_{ri}^{\phi}).$$





Resource efficiency in the production function
Foundations of an aggregate DTC model
The aggregate model
Problems regarding

the DTC model



$$\mathcal{L} = p_i(y_i) [(A_{li}l_i)^{\epsilon} + (A_{ri}r_i)^{\epsilon}]^{1/\epsilon} - w_z(z_{li} + z_{ri}) - (w_l l_i + w_r r_i) - \lambda_{li}(A_{li} - F_l \cdot z_{li}^{\phi}) - \lambda_{ri}(A_{ri} - F_r \cdot z_{ri}^{\phi}).$$





• Resource efficiency in the production function • Foundations of an aggregate DTC model • The aggregate model • Problems regarding

the DTC model

$$y_{i} = [(A_{li}l_{i})^{\epsilon} + (A_{ri}r_{i})^{\epsilon}]^{1/\epsilon} \qquad \frac{w_{L}l_{i}}{w_{R}r_{i}} = \left(\frac{A_{li}l_{i}}{A_{ri}r_{i}}\right)^{\epsilon}$$

$$\frac{\lambda_{li}A_{li}}{\lambda_{ri}A_{ri}} = \left(\frac{A_{li}l_{i}}{A_{ri}r_{i}}\right)^{\epsilon}$$

$$\frac{\lambda_{li}A_{li}}{\lambda_{ri}A_{ri}} = \left(\frac{A_{li}l_{i}}{A_{ri}r_{i}}\right)^{\epsilon}$$

$$\frac{z_{li}}{z_{ri}} = \frac{\lambda_{li}A_{li}}{\lambda_{ri}A_{ri}}$$

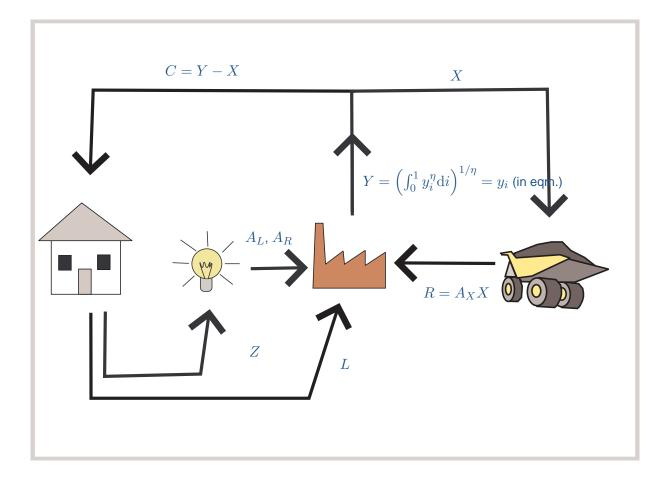
$$\frac{z_{li}}{z_{ri}} = \left(\frac{A_{li}l_{i}}{A_{ri}r_{i}}\right)^{\epsilon} = \frac{w_{L}l_{i}}{w_{R}r_{i}}$$

$$\mathcal{L} = p_i(y_i) [(A_{li}l_i)^{\epsilon} + (A_{ri}r_i)^{\epsilon}]^{1/\epsilon} - w_z(z_{li} + z_{ri}) - (w_l l_i + w_r r_i) - \lambda_{li}(A_{li} - F_l \cdot z_{li}^{\phi}) - \lambda_{ri}(A_{ri} - F_r \cdot z_{ri}^{\phi}).$$





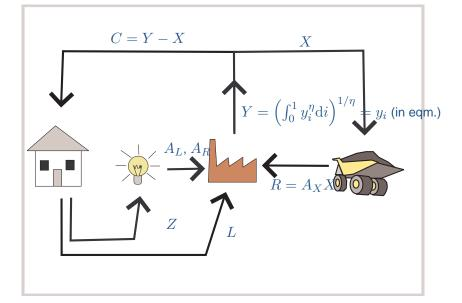
Resource efficiency in the production function
Foundations of an aggregate DTC model
The aggregate model
Problems regarding the DTC model







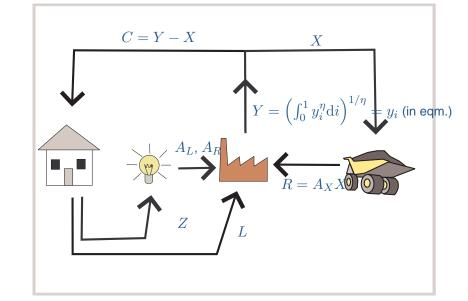
Resource efficiency in the production function
Foundations of an aggregate DTC model
The aggregate model
Problems regarding the DTC model







Resource efficiency in the production function
Foundations of an aggregate DTC model
The aggregate model
Problems regarding the DTC model



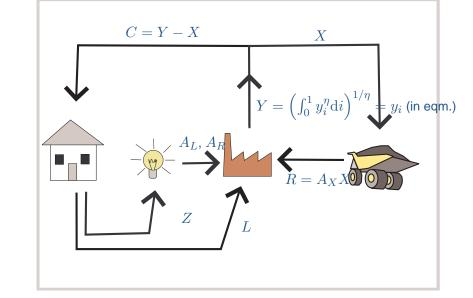
$$\frac{z_{li}}{z_{ri}} = \left(\frac{A_{li}l_i}{A_{ri}r_i}\right)^{\epsilon} = \frac{w_L l_i}{w_R r_i}$$
$$\frac{Z_L}{Z_R} = \left(\frac{A_L L}{A_R R}\right)^{\epsilon} = \left(\frac{A_L/w_L}{A_R/w_R}\right)^{\epsilon/(1-\epsilon)} = \frac{w_L L}{w_R R}$$





 Resource efficiency in the production function
 Foundations of an aggregate DTC model
 The aggregate model
 Problems regarding

the DTC model



$$\frac{z_{li}}{z_{ri}} = \left(\frac{A_{li}l_i}{A_{ri}r_i}\right)^{\epsilon} = \frac{w_L l_i}{w_R r_i}$$
$$\frac{Z_L}{Z_R} = \left(\frac{A_L L}{A_R R}\right)^{\epsilon} = \left(\frac{A_L/w_L}{A_R/w_R}\right)^{\epsilon/(1-\epsilon)} = \frac{w_L L}{w_R R}$$

Assume and

SO

$$A_{Lt} = (A_{Lt-1}/\zeta_L) Z_{Lt}^{\phi}$$
$$A_{Rt} = (A_{Rt-1}/\zeta_R) Z_{Rt}^{\phi},$$
$$\frac{A_{Lt}}{A_{Rt}} = \frac{A_{Lt-1}}{A_{Rt-1}} \frac{\zeta_R}{\zeta_L} \left(\frac{Z_{Lt}}{Z_{Rt}}\right)^{\phi}.$$



https://www.slu.se/en/cv/robert-hart/



• Resource efficiency in the production function

• Foundations of an aggregate DTC model

• The aggregate model

• Problems regarding the DTC model

Assume economy on b.g.p. with constant  $Z_L/Z_R$ , hence (below)  $A_L/A_R$  changing at constant rate.

Assume  $w_L/w_R$  grows (exogenously) at a constant rate. Then (right) L/R must fall at the same rate. And (right)  $A_L/A_R$  must rise at that rate.

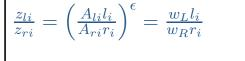
And we know that there is some level of  $Z_L/Z_R$  (and hence  $A_L/A_R$ ) which yields this rate.

So a b.g.p. exists on which factor shares are constant!

Assume and

SO

 $A_{Lt} = (A_{Lt-1}/\zeta_L) Z_{Lt}^{\phi}$  $A_{Rt} = (A_{Rt-1}/\zeta_R) Z_{Rt}^{\phi},$  $\frac{A_{Lt}}{A_{Rt}} = \frac{A_{Lt-1}}{A_{Rt-1}} \frac{\zeta_R}{\zeta_L} \left(\frac{Z_{Lt}}{Z_{Rt}}\right)^{\phi}.$ 



$$\frac{Z_L}{Z_R} = \left(\frac{A_L L}{A_R R}\right)^{\epsilon} = \left(\frac{A_L / w_L}{A_R / w_R}\right)^{\epsilon/(1-\epsilon)} = \frac{w_L L}{w_R R}$$





Resource efficiency in the production function
Foundations of an aggregate DTC model
The aggregate model
Problems regarding the DTC model

#### Is the b.g.p. stable?

Intuition. Assume the economy is on a b.g.p., and then there is a small shock such that the quantity of R increases more than expected (or the price of R decreases if prices are exogenous and quantities endogenous).

What happens to the factor share of R? Investment  $Z_R/Z_L$ ? And  $A_RR/(A_LL)$  in the long run?

The b.g.p. is stable, as long as  $\epsilon < 0$ .





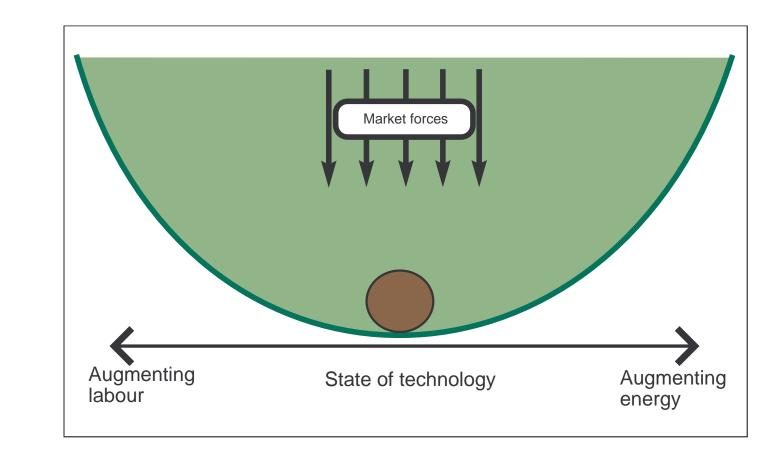


Figure 1: Illustration of how relative prices (the shape of the economic landscape) determine the relative levels of technology augmenting labour and energy.



Resource efficiency in the production function
Foundations of an aggregate DTC model

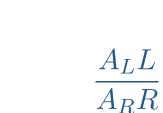
The aggregate modelProblems regarding

the DTC model



#### \_\_\_\_\_

#### https://www.slu.se/en/cv/robert-hart/



is constant. Therefore the factor shares are constant. The long-run aggregate production function 'appears to be' Cobb–Douglas!

$$y = AL^{1-\alpha}R^{\alpha}.$$

On a b.g.p.,

Resource efficiency in the production function
Foundations of an aggregate DTC model
The aggregate model

• Problems regarding the DTC model





# **Problems regarding the DTC model**

- Resource efficiency in the production functionFoundations of an
- aggregate DTC model
- The aggregate model
- Problems regarding the DTC model





#### **Problems regarding the DTC model**

Resource efficiency in the production function
Foundations of an aggregate DTC model
The aggregate model
Problems regarding

the DTC model

The model predicts that if  $w_R$  is constant while  $w_L$  increases, then  $A_R/A_L$  should decline.

We do not observe such a decline. In fact  $A_R$  seems to grow at least as fast as  $A_L$ , at least in the case of energy where there is clear evidence.

In the model,  $A_R$  is the efficiency of resources in making widgets. If it grows, R/Y (resources per widget) must decline. But R/Y has not declined historically. Why not?





#### **Problems regarding the DTC model**

 Resource efficiency in the production function
 Foundations of an aggregate DTC model
 The aggregate model
 Problems regarding

the DTC model

The model of knowledge growth makes no sense.

$$A_{lit} = (A_{Lt-1}/\zeta_L) z_{lit}^{\phi};$$
$$A_{rit} = (A_{Rt-1}/\zeta_R) z_{rit}^{\phi}.$$

Growth in  $A_R$  should be linked (strongly) to the stock of labour-augmenting knowledge  $A_L$ .

If we put such links in the model then  $A_R$  grows even when  $w_R$  is constant, but the model no longer matches the quantity data since R/Y declines.



